ISLD300

3-1/2" Series - Concerto LED

Classic New Construction IC Housing

Project
Notes

Fixture Type
Date

SPECIFICATIONS

HOUSING DETAILS	Galvanized steel and aluminum housing to optimize							
	heat dissipation, of a thickness up to 18 gauge (0,051" (1,3 mm))							
	Junction box can support up to 10 - 14 gauge wires or 8 - 12 gauge wires (90° wires). Below-ceiling accessible. Can be installed in insulated ceilings, except polyurethane.							
MOUNTING	Cutout diameter: Ø 3-5/8" (92 mm)							
	Perfect fit to ceiling, no light leakage.							
	Can fit in ceilings up to 1-1/2" (38 mm) thick.							
	Mounting bars extend from 10" (254 mm) to 24-1/2" (622 mm)							
	to fit in most ceiling structures.							
PERFORMANCE	Performance 1: 1,500 lumens (16W)							
	Performance 2: 2,000 lumens (23W)							
POWER	ELV: 120V only							
	0-10V: Dual Voltage 120V / 277V							
DIMMING	2 types of dimming offered:							
	Electronic Low Voltage (ELV)							
	• 0-10V							
	Due to constant evolution of dimmers we must test them regularly.							
		tant evolution of d	aimmers we must te	est tnem				
	regularly.		ently our Web site t					
	regularly. We invite yo	u to consult frequ		o find our				
COMPATIBLE	regularly. We invite yo	u to consult frequ	ently our Web site t	o find our				
COMPATIBLE TRIMS	regularly. We invite yo dimmer com	u to consult frequ	ently our Web site t	o find our				
	regularly. We invite yo dimmer com	u to consult frequ	nently our Web site to w.contrastlighting.co	o find our				
	regularly. We invite yo dimmer com Performano	u to consult frequ npatibility list: www se 1	ently our Web site t w.contrastlighting.co Performand 23W	o find our om				

LD3I

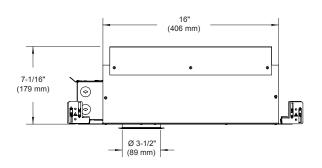
• Chicago Plenum (optional)

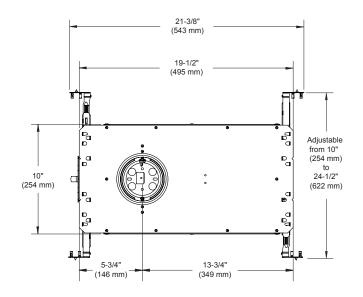
5 years on LED driver.

• cULus E343977 for damp and wet locations

LD3F









CERTIFICATION

WARRANTY



LD3D

LD3E

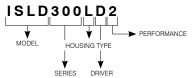
1009, rue du Parc Industriel Lévis (Québec) G6Z 1C5 Canada Tel.: 1-888-839-4624 Fax: 1-877-839-7057 contrastlighting.com info@contrastlighting.com © 2019 Contrast Lighting M.L. Inc. All rights reserved

Contrast Lighting reserves the right to make changes in specifications and/ or to discontinue any product at any time without notice or obligation and will not be liable for any consequences resulting from the use of this publication.

ISLD300

3-1/2" Series - Concerto LED

CODIFICATION EXAMPLE



ORDERING CODES

MODEL		SERIES		НО	HOUSING TYPE		DRIVER		PERFORMANCE	COMPLIANCE OPTION		
	ISLD		300		L							
ISLD	Classic New Construction IC Housing	300	300 Series	L	Long	V D	ELV - 120V Only 0-10V - Dual Voltage (120V / 277V)	1 2	16W 23W	 X	Standard Chicago Plenum	

Performance 1 and 2 housings are compatible with performance 2 trims.







info@contrastlighting.com