NW40GU10-10W

4" - Classic/Evolution


New Construction Housing IC and Air Tight for GU10 (LED) Lamp

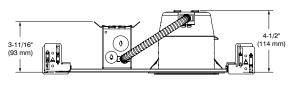
Project			
Notes			
Fixture Type			
Date			

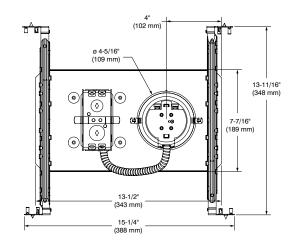












SPECIFICATIONS

HOUSING 18 gauge up to 0.051" (1.3 mm) thick galvanized steel housing. **DETAILS**

26-1/2 in³ junction box can support up to 10 - 14 gauge wires or 8 - 12 gauge wires.

Below-ceiling accessible.

MOUNTING AND **SUPPORT**

Cutout diameter: ø 4-1/4" (108 mm)

Can fit ceilings up to 2" (51 mm) thick.

Requires a 4-1/2" (115 mm) clearance beyond the ceiling level.

Tool-free snap-in hooks for ease of installation and a perfect fit to ceiling.

Mounting bars extend from 10" (254 mm) to 24-1/2" (622 mm) to fit in most ceilings.

No light leakage.

LAMPS GU10 LED 10W MAX **VOLTAGE** 120 Volts DIMMING If you want to use the dimming option, please refer regularly to the lamp manufacturer compatibility list. **COMPATIBLE** R2000 R2100 S2000 S2100 T2000 **TRIMS CERTIFICATION** · cULus for damp locations; wet locations for shower trims only • Certified Air Tight ASTM E283 WARRANTY 1-year limited warranty on components

CONTRASTE

1009, rue du Parc Industriel Lévis (Québec) G6Z 1C5 Canada Tel.: 1-888-839-4624 Fax.: 1-877-839-7057 contrastlighting.com info@contrastlighting.com

© 2021 Contrast Lighting M.L. Inc. All rights reserved

Contrast Lighting M.L. Inc. reserves the right to make changes in specifications and/or to discontinue any product at any time without notice or obligation and will not be liable for any consequences resulting from the use of this publication.

NW40GU10-10W

4" - Classic/Evolution

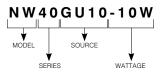
New Construction Housing IC and Air Tight for GU10 (LED) Lamp







CODIFICATION EXAMPLE



ORDERING CODES

	MODEL SERIES		SOURCE		WATTAGE			
NW			40		GU10		-10W	
NW	New Construction Housing	40	4" Series	GU10	GU10 LED	-10W	10W	

GOOF RINGS

Goof rings correct the openings too large or damaged ceiling cutout.

All goof rings are available in all Contraste finishes.
Add finish color code at the end of the goof rings code.
Ex.: RON2000-06

For round trims

Code: RON2000

Outside diameter: Ø 6-1/8" (156 mm) Inside diameter: Ø 4-1/8" (105 mm)



For square trims **Code: RON2100**

Outside dimensions: 5-1/2" (140 mm) x 5-1/2" (140 mm) Inside diameter: Ø 4-1/8" (92 mm)

