PAGE 1/2

NWLD300 3-1/2" Series - Concerto LED

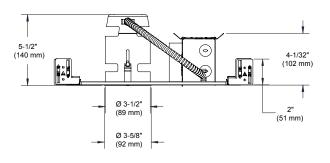
New Construction Non-IC Housing

SPECIFICATIONS

HOUSING DETAILS	Galvanized steel housing with a thickness up to 18 gauge (0,051" / 1,3 mm).					
	Junction box can support up to 10 - 14 gauge wires or 8 - 12 gauge wires (90° wires).					
	Below-ceiling accessible.					
MOUNTING	Cutout diameter: Ø 3-5/8" (92 mm)					
	Insulated material must be kept at least 3" (76 mm) away from the fixture.					
	Can fit in ceilings up to 1-1/2" (38 mm) thick.					
	Contrast hooks for ease of installation and a perfect fit to ceiling.					
	No light leakage.					
	Mounting bars extend from 10" (254 mm) to 24-1/2" (622 mm) to fit in most ceiling structures.					
PERFORMANCE	Performance 1: 1,500 lumens (16W)					
	Performance 2: 2,000 lumens (23W)					
	Performance 3: 2,500 lumens (30W)					
POWER	ELV: 120V only					
	0-10V: Dual Voltage - 120V / 277V					
DIMMING	2 types of dimming offered:					
	Electronic Low Voltage (ELV)					
	• 0-10V					
	Due to constant evolution of dimmers we must test them regularly					

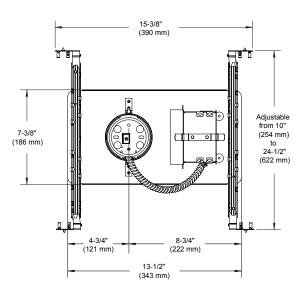
Project
Notes
Fixture Type
Date





Due to constant evolution of dimmers we must test them regularly. We invite you to consult frequently our Web site to find our dimmer compatibility list: www.contrastlighting.com

COMPATIBLE	NWLD300 V/D	1/2	NWLD300 D3					
TRIMS	Performance 1 16W	Performance 2 23W	Performance 3 30W					
	LD3A	LD3A	LD3D					
	LD3B	LD3B	LD3E					
	LD3C	LD3C	LD3F					
	LD3D	LD3D						
	LD3E	LD3E						
	LD3F	LD3F						
	LD3G	LD3G						
	LD3H	LD3H						
	LD3I	LD3I						
THERMAL PROTECTION	Performance 1: TC 149°F (65°C)							
	Performance 2: TC 176°F (80°C)							
	Performance 3: TC 176°F (80°C)							
CERTIFICATION	cULus E343977 for damp and wet locations							
WARRANTY	5 years on LED driver.							





CONTRASTE

1009, rue du Parc Industriel Lévis (Québec) G6Z 1C5 Canada Tel.: 1-888-839-4624 Fax.: 1-877-839-7057 contrastlighting.com info@contrastlighting.com © 2019 Contrast Lighting M.L. Inc. All rights reserved

Contrast Lighting reserves the right to make changes in specifications and/ or to discontinue any product at any time without notice or obligation and will not be liable for any consequences resulting from the use of this publication.

2019-10

PRINTED IN CANADA

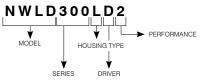
SPECIFICATION SHEET

PAGE 2/2

NWLD300

3-1/2" Series - Concerto LED

CODIFICATION EXAMPLE



ORDERING CODES

	MODEL		SERIES		HOUSING TYPE		DRIVER		PERFORMANCE
	NWLD		300		L				
NWLD	New Construction Non-IC Housing	300	300 Series	L	Long	*V D	ELV - 120V Only 0-10V - Dual Voltage (120V / 277V)	1 2 3	16W 23W 30W

*(V available only in Performance 1 and 2)

Performance 1 and 2 housings are compatible with performance 2 trims. Performance 3 housings are only compatible with performance 3 trims.



CONTRASTE

2019-10

1009, rue du Parc Industriel Lévis (Québec) G6Z 1C5 Canada Tel.: 1-888-839-4624 Fax.: 1-877-839-7057 contrastlighting.com info@contrastlighting.com © 2019 Contrast Lighting M.L. Inc. All rights reserved

Contrast Lighting reserves the right to make changes in specifications and/ or to discontinue any product at any time without notice or obligation and will not be liable for any consequences resulting from the use of this publication.