## **RE35GU10-10W**

3-1/2" - Classic/Evolution

### IC and Air Tight Remodel Housing for GU10 Lamp (LED)

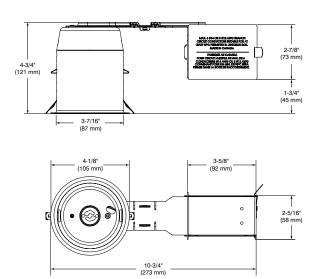
Project Notes Fixture Type Date











#### **SPECIFICATIONS**

HOUSING **DETAILS** 

18 gauge up to 0.051" (1.3 mm) thick galvanized steel housing.

Flexible channel wire bracket made of 20 gauge steel, bending up to 45° vertically for ease of installation in confined spaces.

19-1/2 in<sup>3</sup> junction box can support up to 10 - 14 gauge wires or 8 - 12 gauge wires.

Below-ceiling accessible.

MOUNTING AND SUPPORT

Cutout diameter: ø 3-5/8" (92 mm)

Can fit ceilings up to 2" (51 mm) thick.

Requires a 4-3/4" (121 mm) clearance beyond the ceiling level.

Tool-free snap-in hooks for ease of installation and a perfect fit to ceiling.

	No light leakage.										
LAMPS	GU10 LED 10W MAX										
VOLTAGE	120 Volts										
DIMMING	If you want to use the dimming option, please refer regularly to the lamp manufacturer compatibility list.										
COMPATIBLE TRIMS	R3151	R3652	S3450D	T3145	T3200	T3450W					
	R3151W	S3145	T3000	T3145D	T3250	T3850					
	R3450D	S3151	T3100	T3145DG	T3450						
	R3470	S3450	T3125	T3145W	T3450D						
CERTIFICATION	cULus for damp locations; wet locations for shower trims only										
	Certified Air Tight ASTM E283										
WARRANTY	1-year limited	warranty on comp	onents								

# **CONTRASTE**

1009, rue du Parc Industriel Lévis (Québec) G6Z 1C5 Canada Tel.: 1-888-839-4624 Fax.: 1-877-839-7057 contrastlighting.com

info@contrastlighting.com

© 2021 Contrast Lighting M.L. Inc. All rights reserved

Contrast Lighting M.L. Inc. reserves the right to make changes in specifications and/or to discontinue any product at any time without notice or obligation and will not be liable for any consequences resulting from the use of this publication.

## **RE35GU10-10W**

3-1/2" - Classic/Evolution

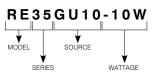
### IC and Air Tight Remodel Housing for GU10 Lamp (LED)







#### **CODIFICATION EXAMPLE**



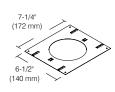
#### **ORDERING CODES**

	MODEL		SERIES		SOURCE	W	ATTAGE	
	RE		35		GU10		-10W	
F	RE Remodel Housing	35	3-1/2" Series	GU10	GU10 LED	-10W	10W	

#### MOUNTING PLATES

Ceiling cutout: ø 3-5/8" (92 mm)

Code: P2550/3600 (Mounting Bars required)



Code: P2550L (Mounting Bars required)

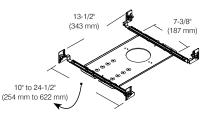


Code: P2550N/3600N (Mounting Bars NOT required)



Code: P2550NW

(Mounting Bars INCLUDED)



#### MOUNTING BARS

Short Bars Adjustable (2 units)

From 13-1/2" (343 mm) to 21-3/4" (553 mm)

Code: BARS



Long Bars Adjustable (2 units)

From 19-1/2" (495 mm) to 34" (863 mm)

Code: BARL



Interlocking Adjustable Bars (2 pairs)

From 10" (254 mm) to 24-1/2" (662 mm)

Code: BARK-REV1



1009, rue du Parc Industriel Lévis (Québec) G6Z 1C5 Canada Tel.: 1-888-839-4624 Fax.: 1-877-839-7057 contrastlighting.com info@contrastlighting.com © 2021 Contrast Lighting M.L. Inc. All rights reserved

Contrast Lighting M.L. Inc. reserves the right to make changes in specifications and/or to discontinue any product at any time without notice or obligation and will not be liable for any consequences resulting from the use of this publication.

## **RE35GU10-10W**

3-1/2" - Classic/Evolution

### IC and Air Tight Remodel Housing for GU10 Lamp (LED)







#### **GOOF RINGS**

Goof rings correct the openings too large or damaged ceiling cutout.

All goof rings are available in all Contraste finishes. Add finish color code at the end of the goof rings code. Ex.: RON3000-06

For round trims Code: RON3000

Outside diameter: ø 6-1/8" (156 mm) Inside diameter: ø 3-5/8" (92 mm)

For square trims Code: RON3100

Outside dimensions: 5" (127 mm) x 5" (127 mm) Inside diameter: ø 3-5/8" (92 mm)

