S3151

3-1/2" Series - Classic/Evolution


Low Profile Square Shower Trim with Square Pinhole Opening

Project		
Notes		
Fixture Type		
Date		

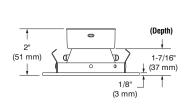


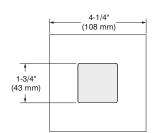












SPECIFICATIONS

TRIM

Die-formed steel.

Options in red may generate a longer production lead time

Different finishes available:

Powder coat painted (Standard)

White (-01), Black (-02), Architectural Bronze (-05), Antique Cooper (-06), Matte White (-11), Matte Black (-22) and Polar Grey (-25)

Plated (Premium)

24K Gold Plated (-03), Chrome (-04), Brushed Chrome (-04BR), Brushed Nickel (-12BR) and Satin Nickel (-13)

LAMPS (not included)

GU10 LED 10W MAX MR16 LED GU5.3 7W MAX MR16 GU5.3 20W MAX (Remodel and Insulated housing) - (protected lamps only) MR16 GU5.3 50W MAX (New Construction housing) - (protected lamps only)

If you want to use the dimming option and you use a LED lamp, please refer regularly to the lamp manufacturer compatibility list.

For MR16 LED lamp usage, please refer to the selected housing specification sheet for details on transformer models (see compatible housing list below)

Using LED lamps in shower trims and an Air Tight housing may result in its lifespan decrease. Contraste cannot be held responsible for LED lamps lifespan loss when used in totally enclosed spaces.

CEILING CUTOUT	ø 3-5/8" (92 mm)
CERTIFICATION	cULus for wet locations (for LED and halogens lamps)
WARRANTY	1 year limited warranty on components against manufacturing defects

CONTRASTE

1009, rue du Parc Industriel Lévis (Québec) G6Z 1C5 Canada Tel.: 1-888-839-4624

Fax.: 1-877-839-7057 contrastlighting.com info@contrastlighting.com © 2021 Contrast Lighting M.L. Inc. All rights reserved

Contrast Lighting M.L. Inc. reserves the right to make changes in specifications and/or to discontinue any product at any time without notice or obligation and will not be liable for any consequences resulting from the use of this publication.

S3151

3-1/2" Series - Classic/Evolution

Low Profile Square Shower Trim with Square Pinhole Opening









REFLECTORS STANDARD: Anodized Aluminum

OPTIONS:

Specular **Paint** Black (BK) White (-01) Clear (CL) Black (-02) Matte White (-11)

STANDARD: Frosted Lens LENSES

Available: Clear lens (C)

To order, place the lens code after the trim code.

Ex.: S3151C-01

ACCESSORIES Goof Rings (see ordering code)

COMPATIBLE HOUSINGS







Remodel Housing **New Construction Housing Insulated Housing** IC / Air Tight IC / Air Tight IC / Air Tight LED RE35GU10-10W NW35GU10-10W IC35GU10-10W 10W NW35MR16-120-10W IC35MR16-120-10W RE35MR16-120-10W RE35MR16-277-10W NW35MR16-277-10W IC35MR16-277-10W Non-IC / Non Air Tight Non-IC / Non Air Tight IC / Non Air Tight **HALOGENS** NW35MR16-120-50W IC35MR16-120-37W RE35MR16-120-37W 37W/50W RE35MR16-277-37W NW35MR16-277-50W IC35MR16-277-37W NW35MR16-120D-50W IC35MR16-120D-37W NW35MR16-277D-50W IC35MR16-277D-37W

info@contrastlighting.com

S3151

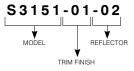
3-1/2" Series - Classic/Evolution

Low Profile Square Shower Trim with Square Pinhole Opening

Wet locations







ORDERING CODES

MODEL		LENSES	TRIM FINISHES			REFLECTORS	
S3151							
S3151	С	Standard: Frosted Clear	-01 -02 -11 -22 -25 -05	POWDER COAT PAINTED (Standard) White Black Matte White Matte Black Polar Grey Architectural Bronze Antique Copper	CL BK	ANODIZED Standard: Anodized Aluminum SPECULAR Clear Black	
			-04BR -12BR -03 -04 -13	PLATED (Premium) Brushed Chrome Brushed Nickel 24K Gold Plated Chrome Satin Nickel	-01 -02 -11	PAINT White Black Matte White	

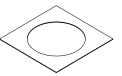
GOOF RINGS

All goof rings are available in all Contraste finishes. Add finish color code at the end of the goof rings code.

Ex.: RON3100-06

Code: RON3100

Outside dimensions: 5" (127 mm) x 5" (127 mm) Inside diameter: \emptyset 3-5/8" (92 mm)



CONTRASTE

1009, rue du Parc Industriel Lévis (Québec) G6Z 1C5 Canada Tel.: 1-888-839-4624 Fax: 1-877-839-7057 contrastlighting.com info@contrastlighting.com