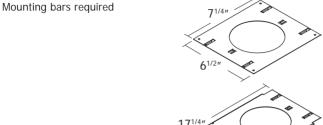
Plates and Mounting Bars for use with «NON-IC» Type Housing

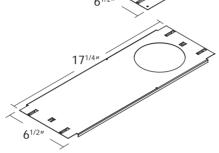
The mounting plates and mounting bars are used to facilitate the installation of the Remodel recessed fixture in a non-drywall ceiling:

- · Suspended Ceiling Tiles
- Sofites
- · Soft Stretch Ceilings

Mounting Plates



MODEL	HOLE CUT	
P2000/P7000	ø $4^{3/16}$ "	(106mm)
P2550/3600	ø $3^{3/4}$ "	(96mm)
P4000	ø $3^{5/16}$ "	(84mm)
P5000	ø 2 ^{9/16} "	(65mm)



MODEL	HOLE C	HOLE CUT	
P2000L	\emptyset $4^{1/4}$ "	(108mm)	
P2550L	ø $3^{3/4}$ "	(96mm)	
P4000L	ø 3 ^{5/16} "	(84mm)	
P5000L	ø 2 ^{9/16} "	(65mm)	

Adjustable Mounting Bars

Choose the mounting bars according to the distance in between the joists.



Short Bars adjustable - 2 units

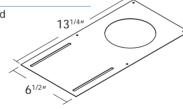
BARS From 13^{1/2}" to 21^{3/4}" (343mm to 553mm)

Long Bars adjustable - 2 units

BARL From 19^{1/2}" to 34" (495mm to 863mm)

Mounting Plates

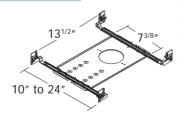
Mounting bars NOT required



	MODEL	HOLE CUT	
	P2000N/P7000N	\emptyset $4^{1/4}$ "	(108mm)
>	P2550N/3600N	ø $3^{3/4}$ "	(96mm)
	P4000N	ø $3^{5/16}$ "	(84mm)
	P5000N	ø 2 ^{9/16} "	(65mm)

New Construction Mounting Plates

Mounting bars INCLUDED



MODEL	HOLE C	HOLE CUT	
P2000NW/P7000NW	\emptyset $4^{1/16}$ "	(103mm)	
P2550NW	\emptyset $3^{9/16"}$	(90mm)	
P4000NW	ø $3^{5/16}$ "	(84mm)	

New Construction Mounting Bars

Used in «NW» housings



Interlocking adjustable Bars - 2 pairs

BARK From 10" to 24^{1/2}" (254mm to 662mm)

